# <u>datacolor</u>

# ColorReader EZ User Guide





### datacolor \_\_\_\_\_

Rev B, November 2024

All efforts have been made to ensure the accuracy of the information presented in this format. However, should any errors be detected, Datacolor appreciates your efforts to notify us of these oversights.

Changes are periodically made to this information and are incorporated into forthcoming versions. Datacolor reserves the right to make improvements and/or changes in the product(s) and/or program(s) described in this material at any time.

Copyright © Datacolor. All rights reserved. This material may not be reproduced or duplicated, in whole or in part, with the express written permission of Datacolor.

To obtain information on local agents visit our website at www.datacolor.com

Contact Us

Please contact our service department by email for questions or issues.

goto.datacolor.com/colorreadersupport

In urgent cases you can contact us by phone.

Europe: 00800 700 800 70 USA: 800-438-2585

datacolor \_\_\_\_\_

## Contents

Introduction	4
<u>Requirements</u>	4
Included	4
Getting Started	5
Install the Mobile Application	5
<u>Calibration</u>	6
Take Readings	7
Mobile Application	8
Device Menu	8
History Menu	11
Read Menu	13
Colors Menu	18
Palettes Menu	19
Device	21
Controls & Indicators	21
General Information	23
Appendix	25



## Introduction

Datacolor ColorReader EZ Model DC10-3 is an accurate color reader designed to measure an inspiration color and report the nearest reference color from a proprietary color system.

You can use Datacolor ColorReader EZ to quickly and accurately measure samples, and find the closest color match in a fan deck collection stored on the mobile application.

Bluetooth connectivity works with the Datacolor ColorReader mobile application when installed on portable devices including cell phones and tablets. Using this mobile application you can easily store, recall, and examine project color information in real time.

## Requirements

The requirements to run the Datacolor ColorReader mobile application include:

Mobile Device	Operating System
iPhone®	iOS® v. 9.3 or higher
iPad®	iOS® v. 9.3 or higher
iPod Touch®	iOS® v. 9.3 or higher
Android®	v. 6.0 or higher
Bluetooth®	v. 4.0 or higher

### Included

The packaging includes:

- the Datacolor ColorReader EZ measuring device
- two installed CR2032 lithium batteries
- welcome card with product information and link to goto.datacolor.com/getcrez

datacolor \_\_\_\_

## **Getting Started**

### Install the Mobile Application

- 1. Go to your mobile device's settings menu and turn on Bluetooth.
- 2. Ensure your Datacolor ColorReader EZ contains two working CR2032 lithium batteries.
- 3. Install and open the Datacolor ColorReader mobile application from the Apple App Store or Google Play Store.



4. Follow the on-screen instructions to turn on and connect your ColorReader EZ unit, select your region, then complete the registration screen.

12:00		.a 69: 🛲
- Oack	Region	
Sele	ect your reg	ion
It's sused t	n meror eganst oslov vour region	evalatic in
Norin Amoios Eciste		
Next		-





### Calibration

Calibrate the unit every 8 hours to account for any changes over time. This ensures that the readings remain consistent. The Datacolor ColorReader mobile application will remind you when calibration is required.

1. Tap the yellow notification, or tap 'Device' and navigate to the 'Calibration' tab.



- 2. Follow the on-screen instructions to position the calibration tile.
- 3. Tap 'Calibrate' on the screen. The application will confirm calibration success.





## Take Readings

When you find a color you want to capture, use the ColorReader EZ to take a reading and find the color data or closest matches from popular color collections on the mobile application.

- 1. Ensure the calibration tile is flipped back to expose the aperture.
- 2. Place the aperture over the area you want to read. The area should be flat and the solid color completely fills the aperture area.
- 3. Tap 'Read' on the screen or press the ColorReader EZ button. The mobile application will show the results.



On the left you will see the reading color.

On the right you will see the three closest matches to the reading within the color collections available on your mobile application.



## **Mobile Application**

From any menu, tap 'Done' to return to the main screen.

## Device Menu

This menu allows you to manage your device.

#### Registration

Use this tab if you are given an exclusive access code to change your available color collections to find matches for your readings



- 1. Enter the access code you were provided.
- 2. Tap 'Register'. The mobile application will ask you to confirm then automatically update your color collection list.

If you already entered an access code, this tab will have your access code information.



#### Device Info

Use this tab to disconnect your ColorReader EZ and confirm technical information about your unit.

12:03			-
- Done	Managa Davice		
Rojožakou	Device Info	Co	lteoise
	Disconnect De	vice	
Serial Number DC_EIC_ENG(	041122		
Device Type CokeReader D			
Calibration State Calibrated	ur.		
Firmware Versio 1.01	n		
SDK Version 1.28			
App Version 227			
<b>\$</b> \$	e O	49	_

#### Calibration

Use this tab to see the current calibration status or run a new calibration.

Calibrate the unit every 8 hours to account for any changes over time. This ensures that the readings remain consistent. The Datacolor ColorReader mobile application will remind you when calibration is required.



- 1. Follow the on-screen instructions to position the calibration tile.
- 2. Tap 'Calibrate' on the screen. The application will confirm calibration success.



#### Support

Use this tab to be sent directly to the online support site where you can submit a ticket or call our representatives for any issues you may be experiencing.





## History Menu

All your measured readings are saved to be viewed at any time.

12:06		
- Done	Color Reading	History
L 40.01 • 53.59 • 31.77		
L 79.02 1 22.18 1 0.26		Today of 2 OPM *
⊢ 64.08 ⇒ 14.90 ≥ 24.18		etiya: 20000 🔸
∟ 92.01 ≈ 0.45 ⊳ 41.23		Today st 12 CA PM
L 31.48 u 10.20 b 10.88		
0 96.13 ⊙ -14.29 5 5.26		Today at 200 PM
L 41.92 ≥ -4.88 ≥ -46.06		
L 61.24 • 9.24 • -20.18		
L 53.73	Band	coines Pauline.

#### **Reading Info**

Tap one of your previous readings in 'History' to see the color data in CIE L\*a\*b, RGB, and HEX values. (Note: The L\*a\*b\* values are valid for D65/10\* Illuminant/Observer)





#### Get Match

After selecting a previous reading from 'History', tap 'Get Match' to find the 3 closest matches within your color collections.



#### Save Reading

After selecting a previous reading from 'History', tap 'Save Reading' to save to a palette.





## Read Menu

When you find a color you want to capture, use the ColorReader EZ to take a reading and find the color data or closest matches from popular color collections on the mobile application.

- 1. Ensure the calibration tile is flipped back to expose the aperture.
- 2. Place the aperture over the area you want to read. The area should be flat and the solid color completely fills the aperture area.
- 3. Tap 'Read' on the screen or press the ColorReader EZ button. The mobile application will show the results.



#### **Reading Info**

After taking a new reading, tap 'Info' to see the color data in CIE L\*a\*b, RGB, and HEX values. (Note: The L\*a\*b\* values are valid for D65/10\* Illuminant/Observer)





#### Save Reading

After taking a new reading, tap 'Save Reading' to save to a palette.

#### Change Match From

After taking a new reading or tapping 'Get Match' on a previous reading, you can change the color collections used to find the three closest matches.

1. Tap 'Change' to view the full list of color collections available on your mobile application.

12:07	a 169 : 📼 (
Select fan decks to metch	
Al Entitledia	1
RAL	
E3 Effects	1
Stervin Williams	
Color Journeys	1
Galar Shap	1
Dryst	
Color & Your Eingeltipe	1
True Value	
Deauty By Design	×
PPG	
The Volce of Color	1
Ace Hardware	
Cark+Kenangton	×
Mx-Vatch	1
Ferrovy & Ball	
Match	Θ
Dector Eletory Pand Collect	E Paulter

- 2. Tap on each color collection to activate or deactivate from the search. The color collection name will be red if it is activated or gray if deactivated.
- 3. Tap 'Match' and the three closest matches will change to options from your activated color collections.

**Closest Matches** 




After taking a new reading or tapping 'Get Match', you will see the three closest matches to the reading within the color collections available on your mobile application. Tap on a swatch to see more information.



#### View Fan Deck


After selecting a swatch, tap 'View Fan Deck' and the selected swatch will be highlighted in a visual atlas of the colors in the full collection.





#### **Coordinate Colors**

After selecting a swatch, tap 'Coordinate Colors' to view four colors that combined with your selected swatch create *Complimentary*, *Triad*, *Analogous*, and *Monochromatic* color schemes.



For more information on color schemes, tap 'About Color Schemes'.

You can tap any of the recommended colors to find their three closest color matches or reading info.

You also have the option to tap 'Save as Palette' to automatically create a new palette. The original swatch will be saved in the 'Swatches' tab, and the four additional recommended colors will be saved in the 'Readings' tab.


#### Save Swatch

After selecting a swatch, tap 'Save Swatch' to save to a new or existing palette.





After selecting a swatch, tap 'Color Data' to see the color data in CIE L\*a\*b, RGB, and HEX values. You may also see notes the manufactures has added. (Note: The L\*a\*b\* values are valid for D65/10\* Illuminant/Observer)





## **Colors Menu**

#### **Color Collections**

All your color collections available on your mobile application are listed here.

12:03		ai 165 : 🛲 (
- Done	Color Collections	
Your	Color Colle	ctions
Ace Hardware		
CerkeKenangra	·	
Ma-Vetch		
Behr		
Interior/Exterior C	toror Optestion	+
Marquee		
Benjamin Moore		
Africy Colection		
Benarm Voere	Classics	
Objections		
Color Heveo		
Color Stories		
Witansoorg		+
Cloverdale		
Artisen		+
O O Dector Heto		dy Colors Palattae

#### View Fan Deck

After selecting a color collection, you will see a visual atlas of the colors in the full collection. You can then tap any color to view the swatch.

12:03		.e110	: <b>:</b>
- Dark	Fen Deck		
KT Classic			Q. Search
O O	C) Pent	dy Collect	E Pa initian


#### Search

After selecting a color collection, you can type in a specific color name or color number in the search bar to quickly find a specific color. You can then tap any color to view the swatch.



## Palettes Menu

When you save a reading or swatch they are stored in a palette. (Note: You can only create a new palette when saving a reading or swatch)



To view the colors saved in a palette, tap the palette you want to review.

You can label a palette by tapping the palette label and typing a new label.

To delete a palette and the colors saved within, tap 'Delete' and confirm.

#### Swatches

This tab shows your saved swatches in the selected palette. Tap the color to view the swatch.

12:05		ail 65 di	
- Onck	View Palette		inte i
✓ Palette #2			
🤻 Barlstov		S Rendings	
<ul> <li>Pallasses</li> <li>Outor M1</li> </ul>			
Et alette			
O O Dector Helory	O Read	Collers Par	5

You can tap the pencil icon next to the color to assign a label.

To delete a color, tap the pencil icon next to the color you want to delete a tap 'Delete' and confirm.



#### Readings

This tab shows your saved readings in the selected palette. Tap the color to view the reading info.

12	1:05		alls	5: <b>1</b>
- Onck		View Palette		Delete
/	Palette #2			
	🕂 Barlstas		G Nandrige	
1	Facting from Col Presding 32	o Danainsta		
	Facility foundati Reading 33			
	Pening Centus Peoding M			
	Pauli géomété Pesding 25			
	Et Blace Palette		Rotes	
O Decto	a Heicry	C) Rend	Colors	<b>C</b> Painter
	_		_	

You can tap the pencil icon next to the color to assign a label.

To delete a color, tap the pencil icon next to the color you want to delete a tap 'Delete' and confirm.

#### Notes

You can add additional notes to your palette by tapping 'Notes'.

#### Share Palette

After you have completed creating a palette, tap 'Share Palette' to create a unique link that will display the selected palette's swatches and readings with your labels and notes. Then choose the application that you want to share/send the link with.

datacolor \_\_\_\_\_

## Device

## **Controls & Indicators**

On Button/Read Button



#### Aperture & Calibration Flip Tile



#### On Button

Press the button on the device to activate.

#### LED Indicator

An LED indicator identifies the current state of the unit:

LED Color	Instrument State
Off	Device is not powered
Green	Device is on

#### Sleep Mode

Datacolor ColorReader EZ will power off to sleep mode when it is inactive for more than 5 minutes.

When the device is in sleep mode and you try to access to it through the mobile application, it will ask you to wake the unit. Press the button on the unit.



#### **Battery Information**

Datacolor ColorReader EZ is equipped with two replaceable CR2032 lithium batteries. With fresh batteries, the device is good for 300 measurements.

To replace:

- Pull out the battery tray inserted in the back end of the device.
- Remove the old batteries and replace with two new CR2032 lithium batteries.



• Push the battery tray back into the device until it is locked in place.

#### **Battery Warnings**

Remove and immediately recycle or dispose of used batteries according to local regulations and keep away from children. Do NOT dispose of batteries in household trash or incinerate.

Even used batteries may cause severe injury or death.

Call a local poison control center for treatment information.

Non-rechargeable batteries are not to be recharged.

Do not force discharge, recharge, disassemble, heat above 40°C or incinerate. Doing so may result in injury due to venting, leakage or explosion resulting in chemical burns.

Normal battery voltage should measure between 2.7V-3.3V.

Ensure the batteries are installed correctly according to polarity (+ and -).

Do not mix old and new batteries, different brands or types of batteries, such as alkaline, carbon-zinc, or rechargeable batteries.

Remove and immediately recycle or dispose of batteries from equipment not used for an extended period of time according to local regulations.

Always completely secure the battery compartment. If the battery compartment does not close securely, stop using the product, remove the batteries, and keep them away from children.

#### datacolor \_\_\_\_\_

## **General Information**

#### **Power Source**

Datacolor ColorReader EZ Model DC10-3 has two replaceable CR2032 lithium batteries. The batteries are inserted in the back end of the device.

#### Operation

This product is to be used only as specified by the manufacturer, and according to the instructions for operation and maintenance provided herein.

#### Wireless Communication Capability

Datacolor ColorReader EZ is Bluetooth®-capable (4.0 or higher)

#### **Optical Configuration**

45\*/0\* type

#### **Colorimetric Data**

1976 CIE L\*a\*b\* coordinates; Illuminant D65; 10\* Standard Observer

#### **Device Markings**

Several markings on the bottom of the unit include the following information:

- Instrument Model
- Ratings
- Compliance and certification information

#### Serial Number

The serial number is programmed into the Datacolor ColorReader EZ and is displayed on the back of the packaging and in the mobile application under the device tab.

#### **Instrument Maintenance**

There are no user-serviceable parts for this equipment.



#### Safety Warnings

#### Caution

If any of the following conditions exist, turn off the device:

- The device is exposed to water or other excess moisture.
- The device is dropped or damaged.
- The device needs service.

The protection of the device may be impaired if used in a manner not specified by the manufacturer.

To insure operational safety:

- Keep the device away from sources of liquids such as sinks, tubs, showers, etc.
- Protect the device from excess moisture.
- Follow all instructions and warnings provided with the unit.
- Read all instructions carefully before turning on the device.

#### Manufactured

At Datacolor location DS001

Datacolor Suzhou 288 Shengpu Road Suzhou, Jiangsa P.R. China 215201

datacolor \_\_\_\_\_

## Appendix

## **Instrument Specifications**

Measuring Geometry Warm-Up Time Measurement Time Interface Aperture Size Number of Sensors Battery	Proprietary None <3 seconds Bluetooth LE 4mm 1 Two replaceable CR2032 lithium batteries. 300 measurements per battery
Power Requirements Dimensions	replacement. 6V DC, 235mA Width: 44.3mm Length: 83.4mm Height:14.5mm
Environmental Requirements	Weight (batteries included): 45.6g Operating Temperature: +5* +40* C Relative Humidity (Non-condensing): 85% Maximum Altitude: 2,000m
Agency Compliance	SGS, cSGS, C-Tick, CE

datacolor **esta** 

## **Compliance Statements**

#### FCC Compliance Statement

#### WARNING

Changes or modifications to this unit not expressly approved by the party responsible for compliance could void the user's authority to operate the equipment.

This equipment has been tested and found to comply with the limits for a Class B digital device, pursuant to Part 15 of the FCC Rules. These limits are designed to provide reasonable protection against harmful interference when the equipment is operated in a residential environment. This equipment generates, uses and can radiate radio frequency energy and, if not installed and used in accordance with these instructions, may cause harmful interference to radio communications. However, there is no guarantee that interference will not occur in a particular installation. If this equipment does cause harmful interference to radio or television reception, which can be determined by turning equipment off and on, the user is encouraged to try and correct the interferences by one or more of the following measures:

- Re-orient or relocate the receiving antenna.
- Increase the separation between the equipment and the receiver.
- Connect the equipment into an outlet on a circuit different from that to which the receiver is connected.
- Consult the dealer or an experienced radio/TV technician for help.

Pursuant to Part 15.21 of the FCC rules, any changes or modifications to this equipment not expressly approved by Datacolor may cause harmful interference and void the FCC authorization to operate this equipment.

See also the following Federal Communications Commission publication, available from the U.S. Government Printing Office, Washington, D.C., 20402:

How to Identify and Resolve Radio/TV Interference Problems

Stock No: 004-000-00345-4.

#### Japan Radio Law Compliance Statement



Certification has been granted to this product for compliance with the technical standards specified in Article 38 Clause 24 Paragraph 1 of the Japan Radio Law.

#### datacolor \_\_\_\_

#### Anatel Homologation Compliance Statement



00248-18-10688

DC10-2 (ColorReader) Contains ANATEL approved module # 00248-18-10688

Specifications are subject to change without notice.



#### 为满足中国《电器电子产品有害物质限制使用管理办法》的相关规定和要求。 Dataeo.or公司对其所生产及销售的产品中有高有害物质,按部件分类,声明如下:

设备: Datacolor ColorReader Express 校色仪

		有害物质				
Hazardous Substances						
部件名称	铅及其化合物 (2b and its compounds)	汞及其化合物 (Hg and its compounds)	/編及其化合物 (Cd and its compounds)	六价侪 (Cr (VI))	多溴联苯 (PBB)	多溴二苯 藤 (PBDE)
电路板组件	0	0	0	0	0	Ő
电缆线	0	0	0	0	0	0
塑料/其它的件	0	0	0	0	0	0
城璃部件	0	0	0	0	0	0
金属部件	0	0	0	0	0	0
大>> 终根据\$171_11364	近期亭 演曲					

本款格根据SJ/T 11364的规定编制。 0: 表示该有毒有害物质在该部位所有均质材料中的含量均在GB/T 26572标准规定的限量要求以下。 X: 表示该有毒有害物质至少在该部件的某一均质材料中的含量弱出GB/T 26572标准规定的限量要求。

注;产品的环识使用期限受产品使用环境条件影响,标注值为产品在正常的工作温度和温度下的环保使用期限。



This paper is only for China RoHS Requirment

